



Panduan Pengguna

Pembayaran Pinjaman dan Deposit
Simpanan Melalui Aplikasi Shopee

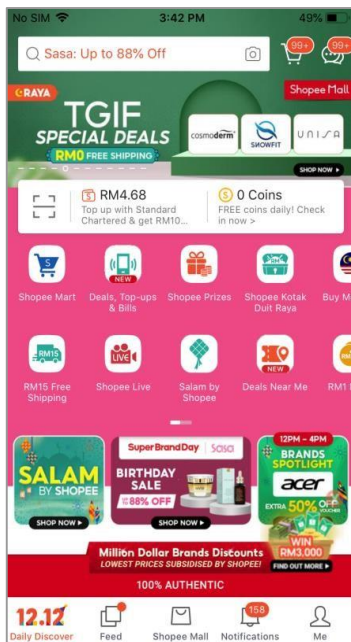
VERSI 1.0

Disediakan oleh:

Bahagian Pembangunan Aplikasi dan Sokongan
Jabatan Teknologi Maklumat
Perbadanan Tabung Pendidikan Tinggi Nasional

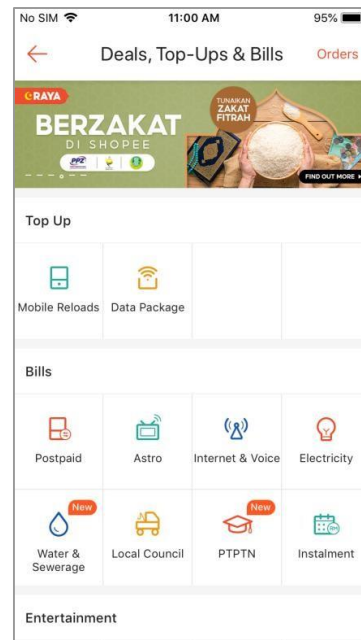
BAYARAN BALIK PINJAMAN





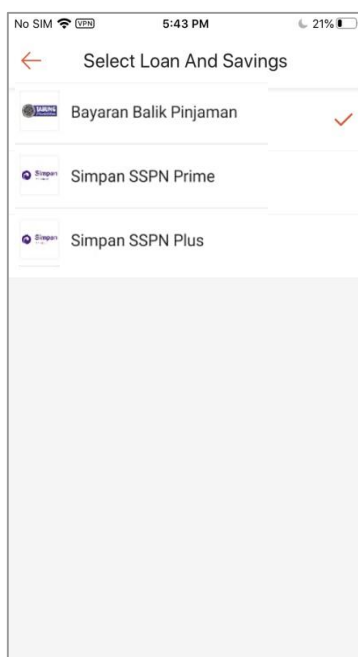
LANGKAH 1:

Paparan halaman utama aplikasi SHOPEE



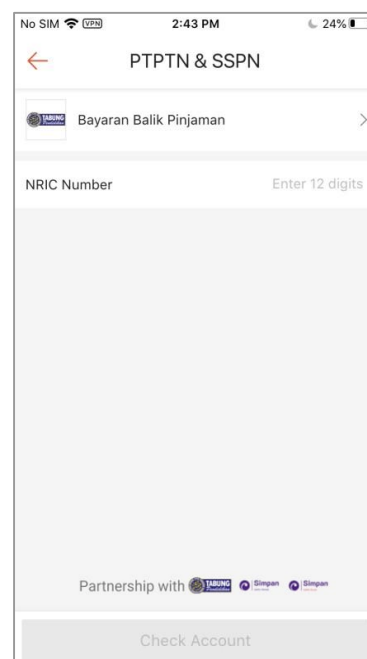
LANGKAH 2:

Paparan Menu PTPTN



LANGKAH 3:

Paparan Produk PTPTN – Bayaran Balik Pinjaman



LANGKAH 4:

Masukkan nombor kad pengenalan

PTPTN

Bayaran Balik Pinjaman

NRIC Number [REDACTED]

Select Account

☒ Account Type: Konvensional
Education Level: IJAZAH PERTAMA SEPENUH MASA

☐ Account Type: Ujrah
Education Level: MASTER SEPENUH MASA

Input Amount

RM 13
Min Amount RM10, Max Amount RM999

Total Bill Amount RM13.00
Service Fee RM1.00

Total Amount: RM14.00

Continue

LANGKAH 5:

Pilih jenis akaun pinjaman

PTPTN

Bayaran Balik Pinjaman

NRIC Number [REDACTED]

Select Account

☒ Account Type: Konvensional
Education Level: IJAZAH PERTAMA SEPENUH MASA

☐ Account Type: Ujrah
Education Level: MASTER SEPENUH MASA

Input Amount

RM 13
Min Amount RM10, Max Amount RM999

A service fee of RM1.00 imposed by service provider will be added to your checkout amount.

Total Amount: RM14.00

Continue

LANGKAH 6:

Masukkan jumlah bayaran

Checkout

Loan Or Saving Bayaran Balik Pinjaman

NRIC Number [REDACTED]

Account Type Konvensional

Education Level IJAZAH PERTAMA SEPENUH MASA

Total Bill Amount RM13.00

Service Fee RM1.00

Payment Option
Credit / Debit Card - DBS BANK, LTD.*0007

Use ShopeePay & enjoy faster checkout!

Voucher Input Voucher Code

Redeem 70 Coins [- RM7.00]

Total Payment RM7.00

Pay Now

LANGKAH 7:

Semakan maklumat bayaran

Payment Method

SHOPEE GUARANTEE

Credit / Debit Card

Online Banking

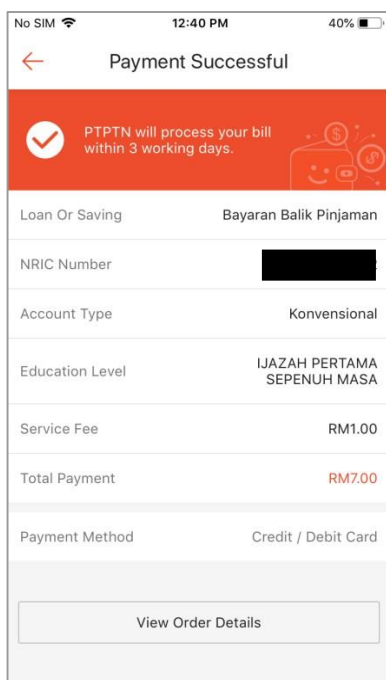
Cash Payment at 7-Eleven

ShopeePay (Balance RM445.67)

CONFIRM

LANGKAH 8:

Pilih cara bayaran



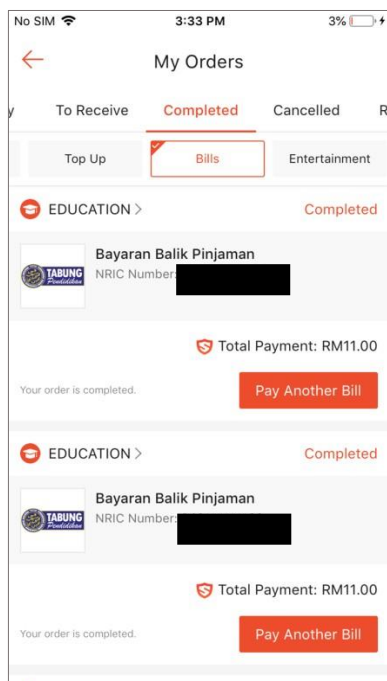
LANGKAH 9:

Paparan halaman bayaran berjaya



LANGKAH 10:

Semakan resit bayaran

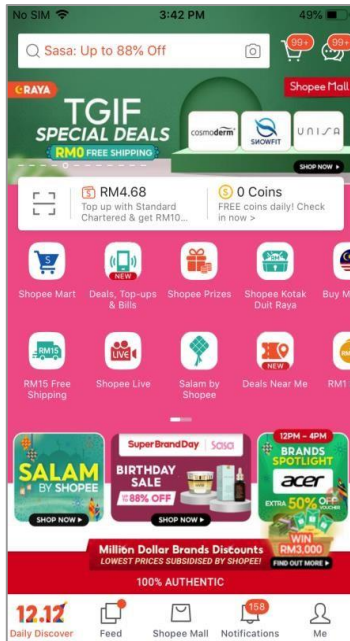


LANGKAH 11:

Paparan senarai transaksi

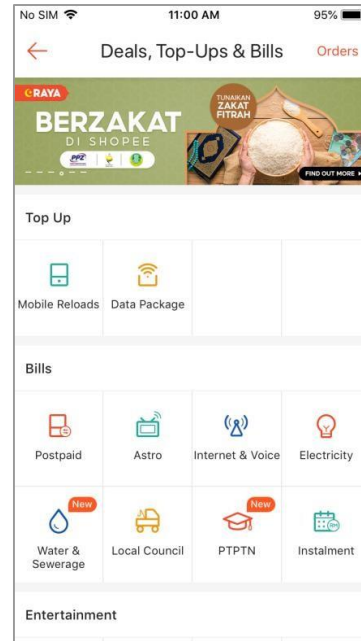
SIMPAN SSPN PRIME





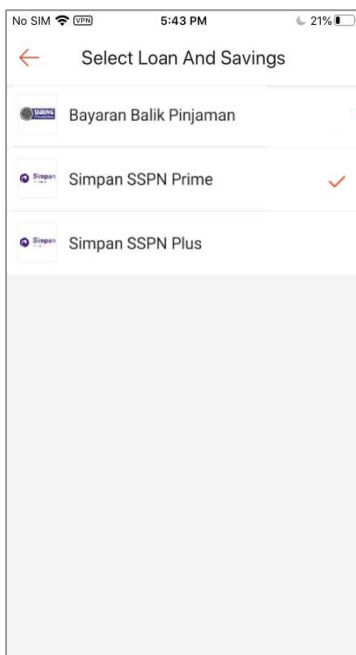
LANGKAH 1:

Paparan halaman utama Aplikasi SHOPEE



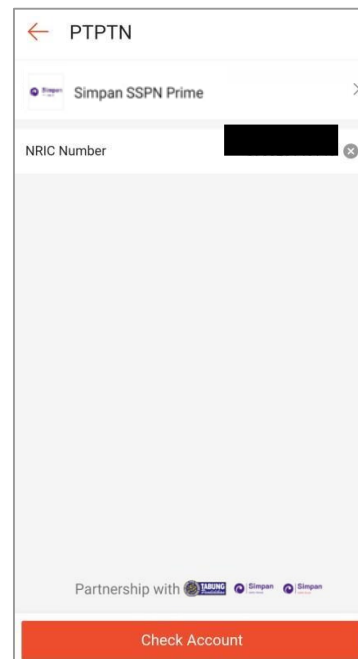
LANGKAH 2:

Paparan Menu PTPN



LANGKAH 3:

Paparan Produk PTPN – Simpan SSPN Prime



LANGKAH 4:

Masukkan nombor kad pengenalan

PTPTN

Simpan SSPN Prime

NRIC Number [REDACTED]

Select Account

☒ Beneficiary Name ISMAIL
Account Number [REDACTED]

☐ Beneficiary Name MOHAMAD AZ
Account Number [REDACTED]

Input Amount

RM 0

Min Amount RM10, Max Amount RM999

☐ A service fee of RM1.00 imposed by service provider will be added to your checkout amount.

Total Amount: RM1.00

Continue

LANGKAH 5:

Pilih jenis akaun simpanan

PTPTN

Simpan SSPN Prime

NRIC Number [REDACTED]

Select Account

☒ Beneficiary Name ISMAIL
Account Number [REDACTED]

☐ Beneficiary Name MOHAMAD AZ
Account Number [REDACTED]

Input Amount

RM 10

Min Amount RM10, Max Amount RM999

☐ A service fee of RM1.00 imposed by service provider will be added to your checkout amount.

Total Amount: RM11.00

Continue

LANGKAH 6:

Masukkan jumlah deposit

Checkout Simpan SSPN Prime

Loan Or Saving Simpan SSPN Prime

NRIC Number [REDACTED]

Beneficiary Name [REDACTED]

Account Number [REDACTED]

Total Bill Amount RM10.00

Service Fee RM1.00

☒ Payment Option
Credit / Debit Card - DBS BANK, LTD.*0007

Use ShopeePay & enjoy faster checkout!

Voucher Input Voucher Code

Redeem 55 Coins [- RM5.50]

Total Payment RM11.00

Pay Now

LANGKAH 7:

Semakan maklumat bayaran

Payment Method

SHOPEE GUARANTEE

☒ Credit / Debit Card

☐ Online Banking

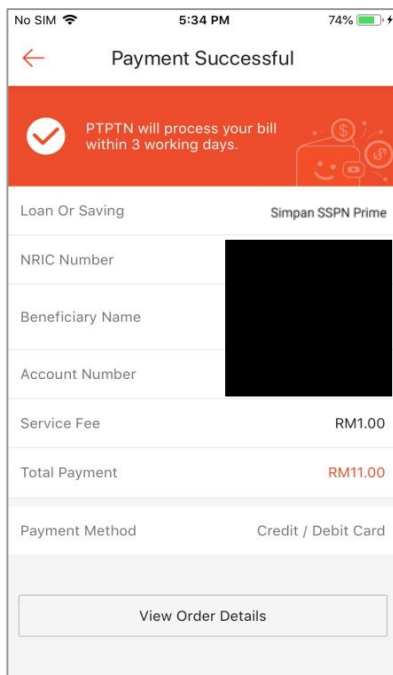
☐ Cash Payment at 7-Eleven

☒ ShopeePay (Balance RM445.67)

CONFIRM

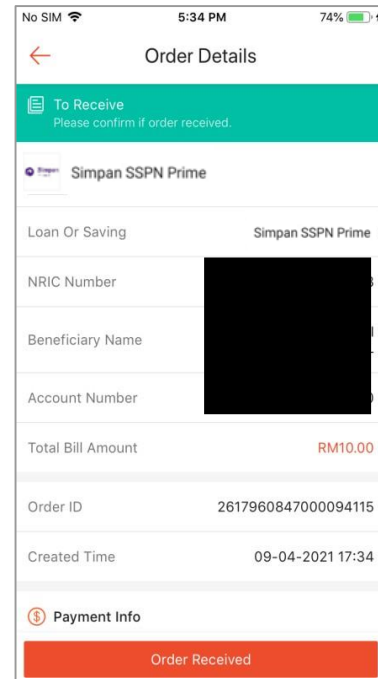
LANGKAH 8:

Pilih cara bayaran



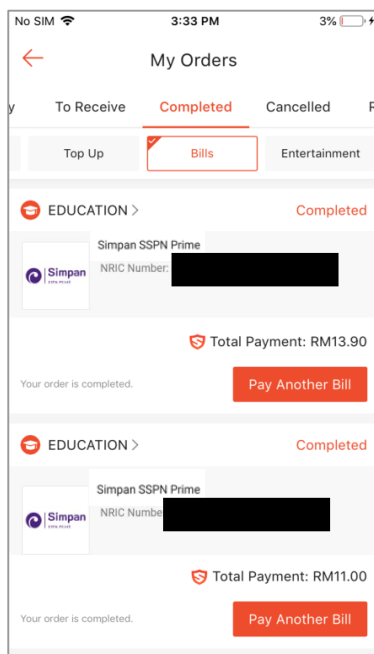
LANGKAH 9:

Paparan halaman bayaran berjaya



LANGKAH 10:

Semakan resit bayaran



LANGKAH 11:

Paparan senarai transaksi

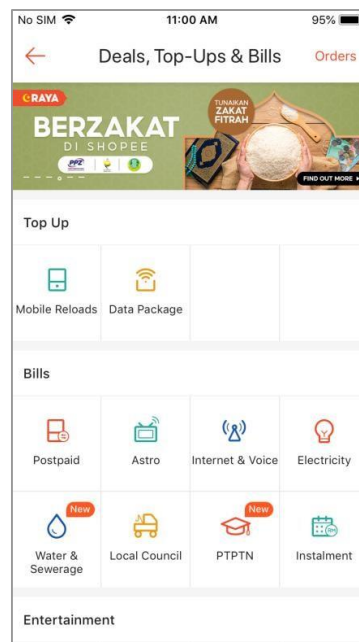
SIMPAN SSPN PLUS





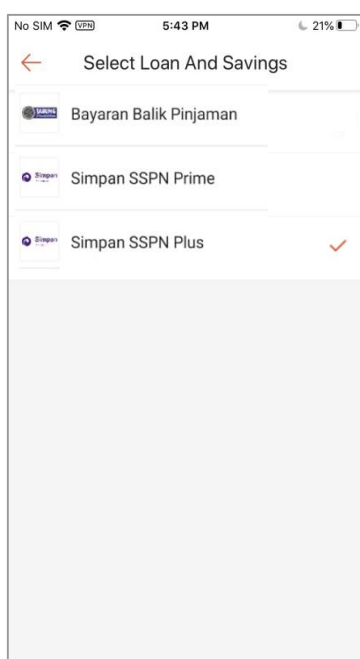
LANGKAH 1:

Paparan halaman utama aplikasi SHOPEE



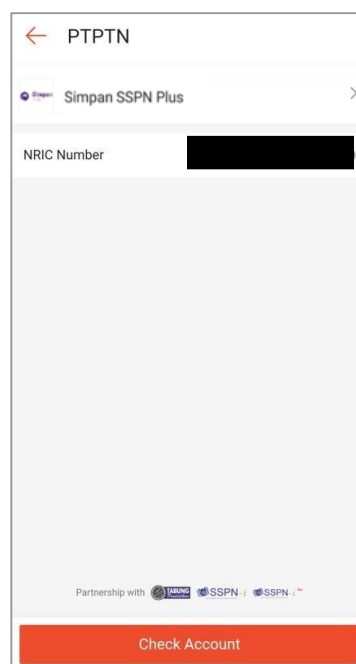
LANGKAH 2:

Paparan Menu PTPTN



LANGKAH 3:

Paparan Produk PTPTN – Simpan SSPN Plus



LANGKAH 4:

Masukkan nombor kad pengenalan

PTPTN

Simpan SSPN Plus

NRIC Number [REDACTED]

Select Account

☐ Beneficiary Package Account [REDACTED]

☐ Beneficiary Package Account [REDACTED]

Input Amount

RM 0

Min Amount RM10, Max Amount RM999

A service fee of RM1.00 imposed by service provider will

Total Amount: RM1.00

Continue

LANGKAH 5:

Pilih jenis akaun simpanan

PTPTN

Simpan SSPN Plus

NRIC Number [REDACTED]

Select Account

☒ Beneficiary Package Account [REDACTED]

☐ Beneficiary Package Account [REDACTED]

Input Amount

RM 12

Min Amount RM10, Max Amount RM999

A service fee of RM1.00 imposed by service provider will

Total Amount: RM13.00

Continue

LANGKAH 6:

Masukkan jumlah deposit

Checkout

Loan Or Saving Simpan SSPN Plus

NRIC Number [REDACTED]

Beneficiary Name [REDACTED]

Package DELIMA

Account Number [REDACTED]

Total Bill Amount RM12.00

Service Fee RM1.00

Payment Option Credit / Debit Card - DBS BANK, LTD.*0007

Use ShopeePay & enjoy faster checkout!

Voucher Input Voucher Code

Total Payment RM13.00

Pay Now

LANGKAH 7:

Semakan maklumat bayaran

Payment Method

SHOPEE GUARANTEE

Credit / Debit Card

Online Banking

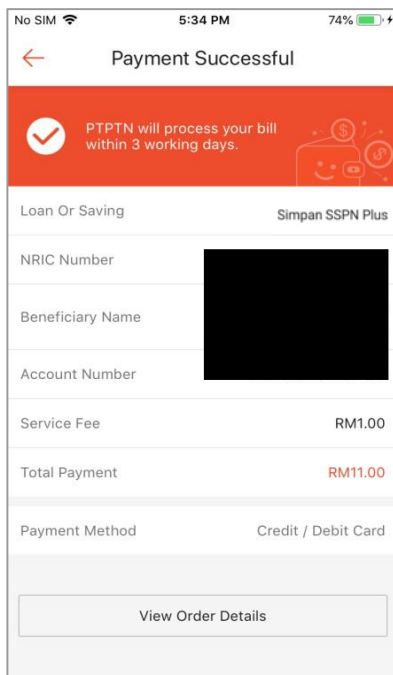
Cash Payment at 7-Eleven

ShopeePay (Balance RM445.67)

CONFIRM

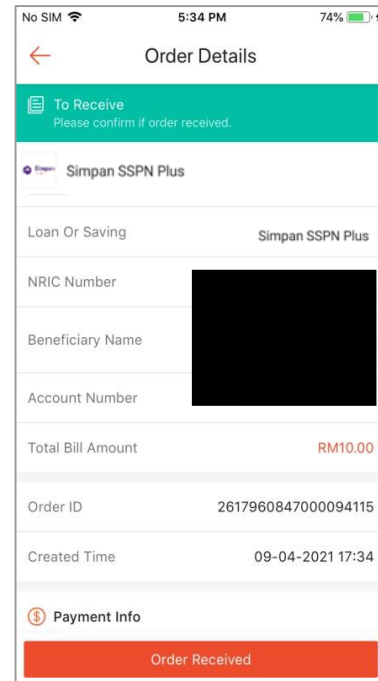
LANGKAH 8:

Pilih cara bayaran



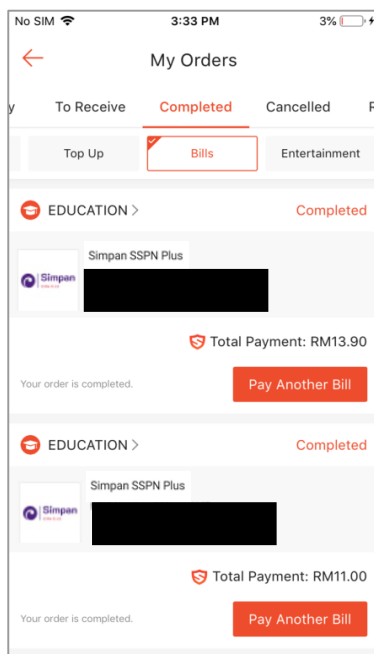
LANGKAH 9:

Paparan halaman bayaran berjaya



LANGKAH 10:

Semakan resit bayaran



LANGKAH 11:

Paparan senarai transaksi



Peluang Kejayaan Anda

www.ptptn.gov.my